

CONTENTS

Section 01 Public sector



Section 06 Engineering



Section 02 Information Technology



Section 07 Hospitality & Catering



Section 03 Sales & Customer Service



Section 08

Finance



Section 04 Logistics & Distribution



Section 09 Human Resources



Section 05 Production &

Manufacturing



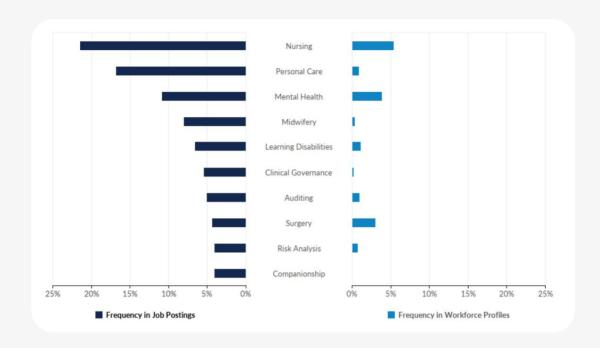
Section 10 Administration & Secretarial

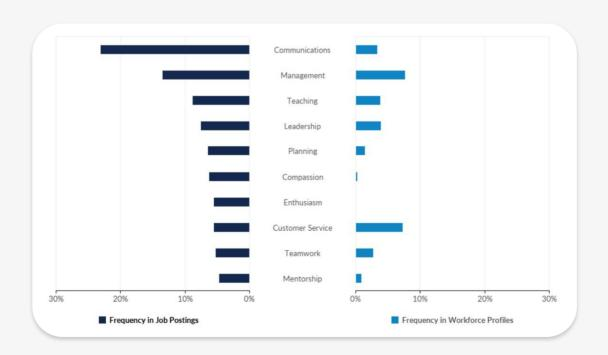


PUBLIC SECTOR

TOP TITLES & SALARIES

£-Minimum	£-Average	£-Maximum
13,300	21,671	39,000
13,300	21,042	36,800
12,000	32,308	62,000
13,300	20,616	48,200
15,000	30,323	48,000
13,300	21,587	34,300
25,000	54,113	93,000
18,000	69,991	156,000
15,000	76,022	183,000
17,000	35,282	58,000
	13,300 13,300 12,000 13,300 15,000 13,300 25,000 18,000	13,300 21,671 13,300 21,042 12,000 32,308 13,300 20,616 15,000 30,323 13,300 21,587 25,000 54,113 18,000 69,991 15,000 76,022







BEING RECRUITED

- 1. Support Worker
- 2. Care Assistant
- 3. Nurse
- 4. Healthcare Assistant
- 5. Staff Nurse
- 6. Senior Care Assistant
- **7.** Optometrist
- 8. General Practitioner
- 9. Dentist
- 10. Occupational Therapist

TOP CITIES

- 1. London
- 2. Birmingham
- 3. Manchester
- 4. Bristol
- 5. Leeds
- 6. Liverpool
- 7. Nottingham
- 8. Glasgow
- 9. Southampton
- 10. Sheffield

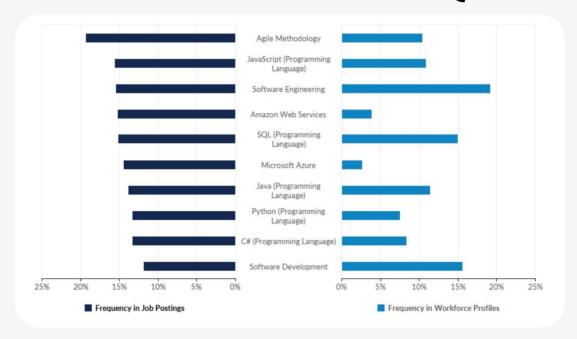


022

INFORMATION TECHNOLOGY

TOP TITLES & SALARIES.

Job Title	£-Minimum	£-Average	£-Maximum
Business Analyst	13,000	44,445	93,000
Software Engineer	11,000	49,072	114,000
.net Developer	13,000	52,042	115,000
Data Engineer	18,000	60,146	128,000
Data Analyst	8,900	34,493	77,000
Software Developer	12,000	52,821	121,000
DevOps Engineer	22,000	69,603	141,000
Java Developer	22,000	68,472	139,000
Senior Software Engineer	21,000	63,730	128,000
IT Support Engineer	10,000	26,747	52,000








BEING RECRUITED

- 1. Business Analyst
- 2. Software Engineer
- 3. .net Developer
- 4. Data Engineer
- 5. Data Analyst
- **6.** Software Developer
- 7. DevOps Engineer
- 8. Java Developer
- 9. Senior Software Engineer
- 10. IT Support Engineer

TOP CITIES

- 1. London
- 2. Manchester
- 3. Birmingham
- 4. Bristol
- 5. Leeds
- 6. Glasgow
- **7.** Cardiff
- 8. Sheffield
- 9. Liverpool
- 10. Southampton

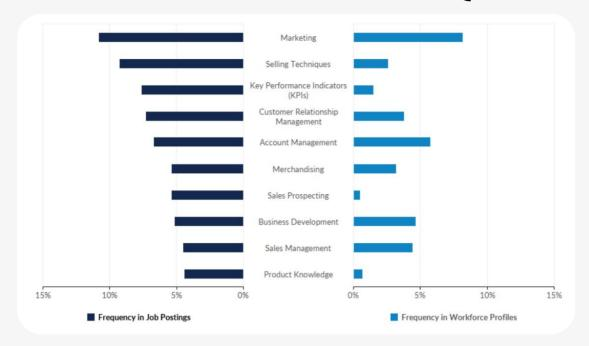


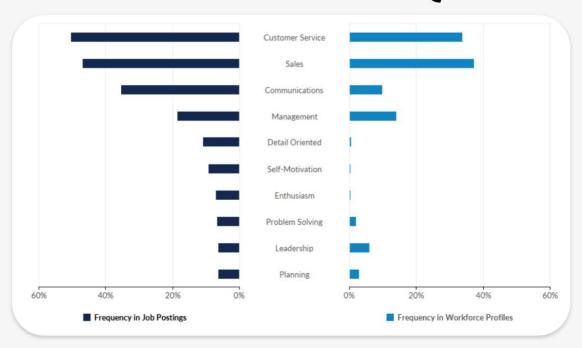


SALES & CUSTOMER SERVICE

TOP TITLES & SALARIES.

Job Title	£-Minimum	£-Average	£-Maximum
Customer Service Advisor	8,600	21,169	40,000
Sales Executive	7,500	27,181	64,000
Business Development Manager	10,000	38,189	84,000
Receptionist	9,200	20,577	37,000
Sales Assistant	13,300	20,918	28,600
Customer Assistant	13,300	19,973	30,300
Management Accountant	15,000	36,608	67,000
Customer Team Leader	9,500	33,603	73,000
Sales Advisor	7,500	22,578	49,000
Customer Team Member	8,600	21,169	40,000







BEING RECRUITED

- 1. Customer Service Advisor
- 2. Sales Executive
- 3. Business Development Manager
- 4. Receptionist
- 5. Sales Assistant
- 6. Customer Assistant
- 7. Management Accountant
- 8. Customer Team Leader
- 9. Sales Advisor
- 10. Customer Team Member

TOP CITIES

- 1. London
- 2. Manchester
- 3. Birmingham
- 4. Bristol
- 5. Leeds
- 6. Glasgow
- 7. Liverpool
- 8. Sheffield
- 9. Cardiff
- 10. Edinburgh

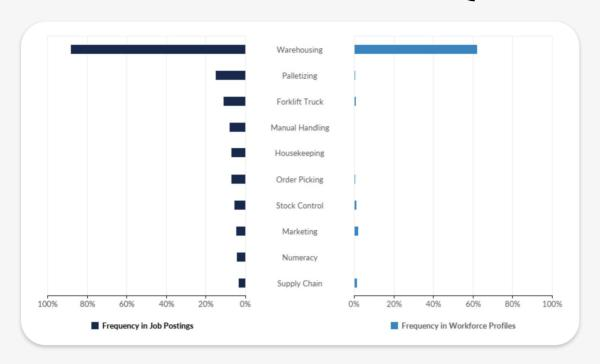


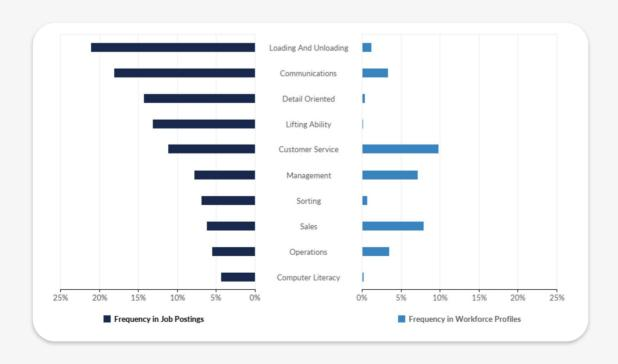
04

LOGISTICS & DISTRIBUTION

TOP TITLES & SALARIES

Job Title	£-Minimum	£-Average	£-Maximum
Warehouse Operative	13,300	21,361	38,600
Picker Packer	13,300	22,044	37,700
Warehouse Worker	13,300	21,361	38,600
Forklift Driver	13,300	25,969	44,400
Coldstore Picker / Order Picker	13,400	22,207	39,300
Reach Truck Driver	13,300	25,969	44,400
Counterbalance Forklift Driver	13,300	25,969	44,400
Delivery Driver	13,300	24,758	42,500
Despatch Operative	13,300	24,244	42,900
Forklift Truck Driver VNA/Reach	13,300	25,969	44,400







BEING RECRUITED

- 1. Warehouse Operative
- 2. Picker Packer
- 3. Warehouse Worker
- 4. Forklift Driver
- 5. Coldstore Picker / Order Picker
- 6. Reach Truck Driver
- 7. Counterbalance Forklift Driver
- 8. Delivery Driver
- 9. Despatch Operative
- 10. Forklift Truck Driver VNA/Reach

TOP CITIES

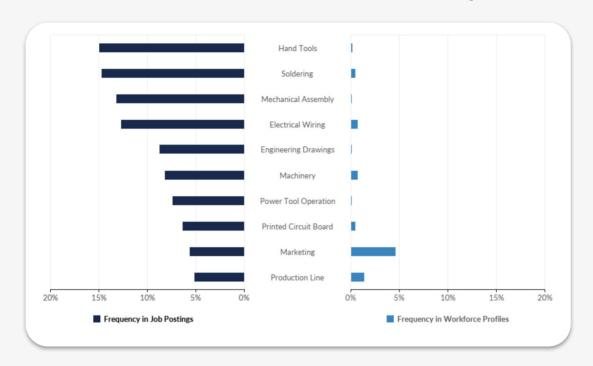
- 1. Northampton
- 2. Milton Keynes
- Derby
- 4. Bedford
- 5. Bristol
- 6. Doncaster
- 7. Wellingborough
- 8. Rugby
- 9. Barnsley
- 10. Lutterworth

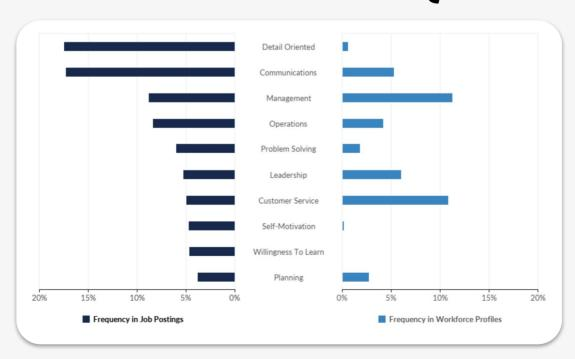


PRODUCTION & MANUFACTURING



Job Title	£-Minimum	£-Average	£-Maximum
Production Operative	13,300	22,633	35,800
Food Production Operative	13,300	22,633	35,800
Hygiene Operative	13,300	24,244	42,900
CNC Setter	13,300	29,415	41,900
FLT/MHE Driver	13,300	25,969	44,400
Factory Production Operative	13,300	22,633	35,800
Quality Controller	13,000	26,279	40,000
Warehouse Operative	13,300	21,361	38,600
Assembly Operator	13,300	21,087	37,700
Line Operative	13,300	21,684	32,500







BEING RECRUITED

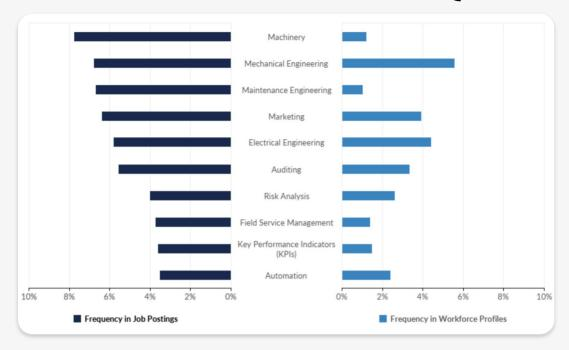
- 1. Production Operative
- 2. Food Production Operative
- 3. Hygiene Operative
- 4. CNC Setter
- 5. FLT/MHE Driver
- 6. Factory Production Operative
- 7. Quality Controller
- 8. Warehouse Operative
- 9. Assembly Operator
- 10. Line Operative

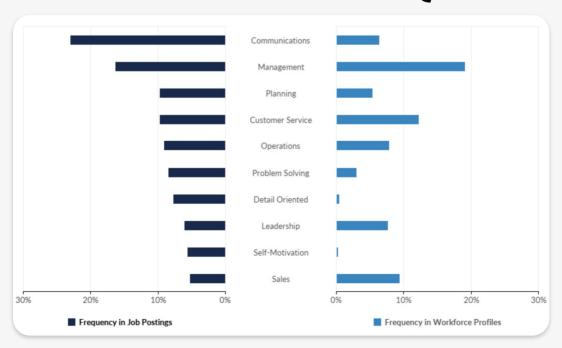
TOP CITIES

- 1. Wisbech
- 2. Kings Lynn
- 3. Pontypool
- 4. Leeds
- 5. Corby
- 6. Littleborough
- 7. Cwmbran
- 8. Halifax
- 9. Manchester
- 10. Kettering



TOP TITLES & SAL **Job Title £-Minimum** £-Average £-Maximum Maintenance Engineer 12,000 38,370 78,000 13,000 31,233 56,000 Field Service Engineer Electrician 34,461 92,700 13,300 66,000 Electrical Engineer 17,000 37,699 73,000 15,000 38,597 Mechanical Design Engineer Engineer 9,100 35,646 80,000 Project Engineer 15,000 39,294 74,000 Electrical Maintenance Engineer 66,000 17,000 37,699 Welder Fabricator 28,977 47,000 13,000 11,000 Mechanical Engineer 36,180 75,000







BEING RECRUITED

- 1. Maintenance Engineer
- 2. Field Service Engineer
- 3. Electrician
- 4. Electrical Engineer
- 5. Mechanical Design Engineer
- 6. Engineer
- 7. Project Engineer
- 8. Electrical Maintenance Engineer
- Welder Fabricator
- 10. Mechanical Engineer

TOP CITIES

- 1. London
- 2. Bristol
- 3. Birmingham
- 4. Manchester
- 5. Glasgow
- 6. Leeds
- 7. Cambridge
- 8. Sheffield
- 9. Aberdeen
- 10. Nottingham



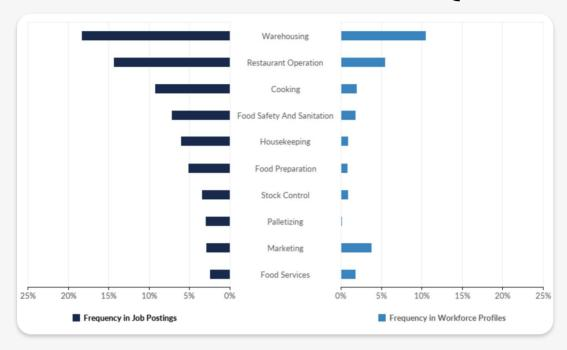
TOP TITLES & SALARIES. **Job Title £-Minimum** £-Maximum **£-Average** Cleaner 13,300 18,962 30,600 Chef 13,300 24,567 40,900 Kitchen Assistant 17,533 29,400 13,300 30,600 Barista 13,300 20,245 Housekeeper 13,300 20,777 33,400 Kitchen Porter 13,300 20,346 29,900 Chef de Partie 13,300 26,851 39,900 Sous Chef 30,643 53,000 14,000 **Head Chef** 35,809 65,000 15,000

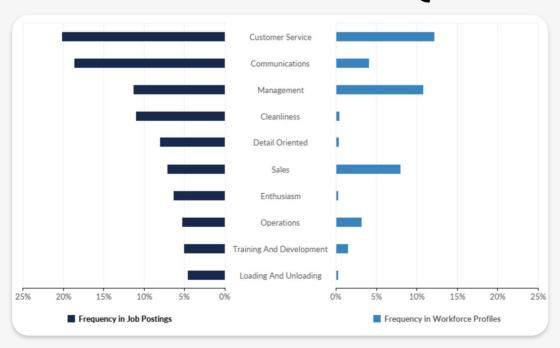
13,300


22,597

Front of House

31,100







BEING RECRUITED

- 1. Cleaner
- 2. Chef
- 3. Kitchen Assistant
- 4. Barista
- 5. Housekeeper
- 6. Kitchen Porter
- 7. Chef de Partie
- 8. Sous Chef
- 9. Head Chef
- 10. Front of House

TOP CITIES

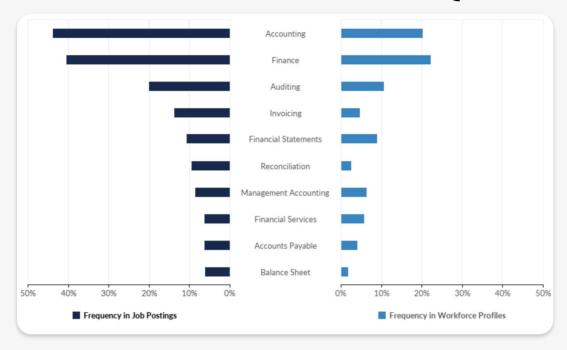
- 1. London
- 2. Edinburgh
- **3.** Bristol
- 4. Manchester
- 5. Birmingham
- 6. Glasgow
- 7. Leeds
- 8. Liverpool
- 9. Oxford
- 10. Nottingham

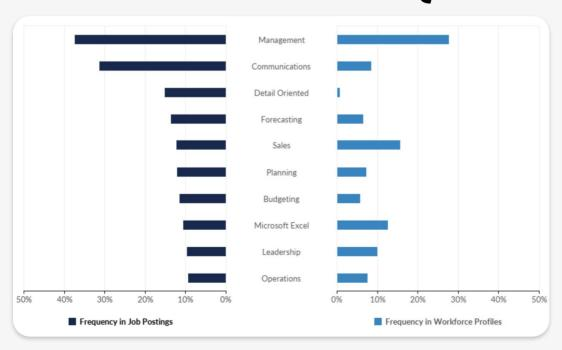


08 FINANCE

TOP TITLES & SALARIES.

Job Title	£-Minimum	£-Average	£-Maximum
Accounts Assistants	10,000	23,108	41,000
Management Accountant	15,000	36,609	67,000
Finance Manager	16,000	45,256	88,000
Finance Assistant	9,800	22,716	41,000
Credit Controller	9,200	23,825	45,000
Finance Controller	18,000	57,033	116,000
Finance Business Partner	18,000	48,477	93,000
Accountant	10,000	35,227	74,000
Financial Accountant	17,000	42,706	80,000
Finance Analyst	12,000	36,668	74,000








BEING RECRUITED

- 1. Accounts Assistants
- 2. Management Accountant
- 3. Finance Manager
- 4. Finance Assistant
- 5. Credit Controller
- 6. Finance Controller
- 7. Finance Business Partner
- 8. Accountant
- 9. Financial Accountant
- 10. Finance Analyst

TOP CITIES

- 1. London
- 2. Manchester
- 3. Birmingham
- 4. Leeds
- 5. Bristol
- 6. Glasgow
- 7. Edinburgh
- 8. Belfast
- 9. Liverpool
- 10. Milton Keynes



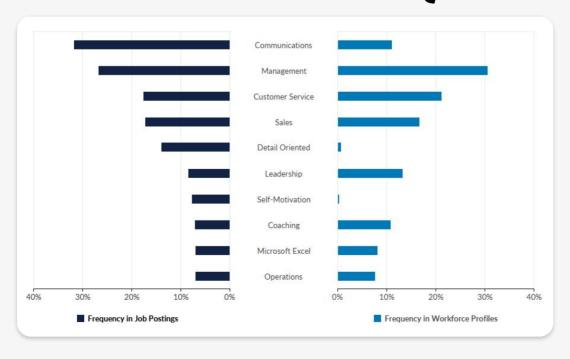


HUMAN RESOURCES

TOP TITLES & SALARIES.

	60,000
Recruitment Consultant 7,500 25,141	00,000
HR Advisor 15,000 31,186	53,000
Trainee Recruitment Consultant 7,500 25,141	60,000
HR Administrator 11,000 22,750	37,000
HR Business Partner 16,000 46,130	92,000
HR Manager 16,000 42,280	80,000
Payroll Administrator 11,000 23,359	38,000
HR Assistant 10,000 22,735	41,000
Recruitment Coordinator 11,000 25,200	45,000
HR Officer 10,000 26,891	51,000







BEING RECRUITED

- 1. Recruitment Consultant
- 2. HR Advisor
- 3. Trainee Recruitment Consultant
- 4. HR administrator
- 5. HR business Partner
- 6. HR manager
- 7. Payroll Administrator
- 8. HR assistant
- 9. Recruitment Coordinator
- 10. HR officer

TOP CITIES

- 1. London
- 2. Manchester
- 3. Birmingham
- 4. Bristol
- 5. Leeds
- 6. Glasgow
- 7. Liverpool
- 8. Cardiff
- 9. Southampton
- 10. Sheffield

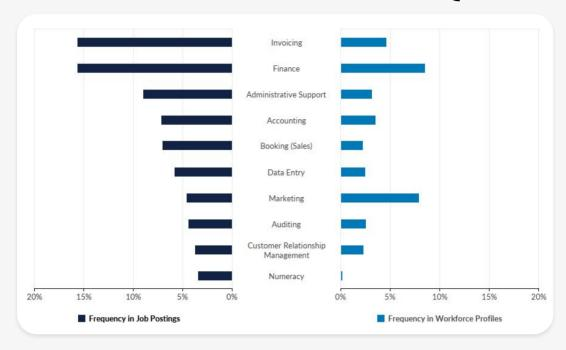


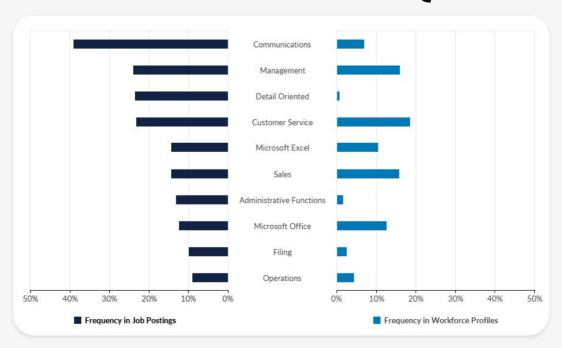
"


ADMINISTRATION & SECRETARIAL

TOP TITLES & SALARIES

Job Title	£-Minimum	£-Average	£-Maximum
Administrators	10,000	21,493	36,000
Office Administrator	7900	21,239	41,000
Administration Assistant	9,200	20,098	36,000
Personal Assistant	10,000	24,900	40,000
Receptionist	9,200	20,577	37,000
Executive Assistant	10,000	33,709	71,000
Office Manager	10,000	28,755	57,000
Admin Assistant	9,200	20,098	36,000
Document Controller	13,000	29,631	52,000
Senior Administrator	11,000	24,308	41,000







BEING RECRUITED

- 1. Administrators
- 2. Office Administrator
- 3. Administration Assistant
- 4. Personal Assistant
- 5. Receptionist
- 6. Executive Assistant
- 7. Office Manager
- 8. Admin Assistant
- 9. Document Controller
- 10. Senior Administrator

TOP CITIES

- 1. London
- 2. Manchester
- **3.** Bristol
- 4. Birmingham
- 5. Leeds
- 6. Glasgow
- 7. Nottingham
- 8. Edinburgh
- 9. Liverpool
- 10. Sheffield



